# **NEW ROYALS**


Alluring hues and stylized tresses come together in picturesque unison.

PHOTOGRAPHY BY SATY + PRATHA

PHOTOGRAPHY BY SAIT + PRAINA

MODELS: KIDAN (PLUTINO MODELS), LARK (WANT MANAGEMENT), AND AMANDA KUNG MAKEUP BY RONNIE TREMBLAY (P1M) HAIR BY STEPH GEORGE NAILS BY NARGIS KHAN (P1M)


PROP STYLING BY KRISTEN LIM TUNG STYLING BY HALEY DACH TEXT BY DAVID SARIC



#### **Neutral Balance**

Create an effortless beauty look by using warm undertones. Begin by applying an ashy brown eyeshadow from Dior's Backstage Eyeshadow Palette in Warm Neutrals to the eyelid, moving from the lash line to the crease. With the same tint, dab over your preferred neutral-coloured lipstick for an even aesthetic.

Sweater by 2 MONCLER 1952; bathing suit by Dior; earrings by BVLGARI.



#### Halo Glow

Allow your face to radiate a heavenly intensity with an all-over makeup moment. Using Dior's Backstage Glow Palette in Glitz, apply a powder lighter than your natural skin tone, circling the perimeter of the face to create a captivating juxtaposition.

Dress by Markoo; studs by Zephyr Grey; hoops by Beaufille.

 $66 \cdot$  smagazineofficial.com




# **Smouldering Gaze**

Accentuate the eye area with smoky shades inspired by chiaroscuro painting techniques. Apply Laura Mercier's Caviar Stick Eye Color in Cobblestone to the bottom and top lash lines, moving all the way to the crease.

Then, take a fluffy eye brush to blend the product outward to create a diffused wash of brown.

Jacket by Spencer Badu.



# Sculpted Mane

Mold your hair into stylized ringlets by prepping with Oribe's Invisible Defense Universal Protection Spray before using any heated tools. Afterward, set the curls with Oribe's Free Styler Working Hairspray for an arresting appearance.

Jacket by 2 MONCLER 1952; earrings by Cuchara.



# Spring Flush

Create a glistening visage to complement a gorgeous sunlit afternoon. Using Shiseido's Crystal GelGloss, dab generously on the brow and cheekbones, moving downward to the apple of the cheeks while avoiding the centre of the face, to accentuate your profile.

Jacket by GUESS; top by Year of Ours, Permission; earrings by Cartier.



#### **Dream Locks**

Achieve cascading and fluffy tresses for a rich, full hairdo. Start with Hair Rituel by Sisley-Paris La Creme 230 to ensure excellent pliability before styling. Follow by applying Oribe's Gel Serum as a smoothing finishing product, and finally, spritzing Oribe's Dry Texturizing Spray on the ends for a flocculent finish.

Dress by Hermès.

 $70 \cdot$  smagazineofficial.com  $\cdot$  71